Product view

Front Panel



Rear Panel



Specifications

Recording Function		SR-HD1700	SR-HD1350	Inputs and Outp	outs*4	SR-HD1700	SR-HD1350	
HDD storage capacity		500GB 320GB		Video Input and Output		1 Vp-p, 75 Ω (BNC)		
Video recording system		H.264 (MPEG-4 AVC), MPEG-2 TS, MPEG-2 PS, JPEG (Still)		Audio Input and Output		2Vrms (pin jack)		
Audio recording system		Dolby Digital, Linear PCM		S-video input/output		Y: 1.0 Vp-p, 75 Ω; C: 0.286 Vp-p, 75 Ω		
Importable data format (to HDD)		MOV*1,MXF*2 —		DV input		4-pin for DV, HDV IN		
		AVCHD, HDV, DV, JPEG, BDAV,		Remote input		3.5 mm diameter jack		
Recordable M		BDMV, DVD-Video/VR, Everio backup disc		Serial command		RC-232C (D-sub 9-pin)	_	
Blu-ray Disc	ledia	BD-R (SL/DL), BD-RE (SL/DL)*3		LAN		10Base-T/100Base-TX, B.I-45	_	
DVD		DVD-R (SL/DL), DVD-RW		Component video output		Y: 1.0 Vp-p, 75 Ω CB/CR, PB/PR: 0.7 Vp-p, 75 Ω		
SD card (still)		SDXC*4, SDHC, SD						
Playable Med	ia			HDMI output		19-pin type A (Deep Color, x.v.Color)		
Blu-ray Disc		BD-Video, BD-R (SL/DL), BD-RE (SL/DL)		USB terminal		USB2.0		
DVD		DVD-Video, DVD-R (SL/DL), DVD-RW, DVD-RAM, DVD+R (SL/DL), +RW		SD memory card		SDXC*4, SDHC, SD		
CD CD, CD-R, CD-RW			R, CD-RW	Accessories				
SD card (AVCHD/still)		SDXC*4, SDHC, SD		Supplied accessories		AC power cord (US/ER/AG x1, EU: x2) infrared remote control unit. "AA" battery x 2.		
Recordable/Playable Disc Format					Instruction book (paper, CD-ROM)			
	BDAV	BD-R (SL/DL), E	BD-RE (SL/DL)*3	General				
Recordable disc format	BDMV (HDMV)	BD-R (SL/DL), I	BD-RE (SL/DL)*3	Power requireme	Power requirements		US: AC 120 V, 60 Hz EU/ER/AG: AC220V ~ 240V, 50/60Hz	
	DVD-Video	DVD-R (SL/I	DL), DVD-RW		Power on/off (stand-by and no FL display)	36 W/0.5 W 41°F to 95°F (5°C to 35°C)		
	DVD-VR	DVD-R (SL/I	DL), DVD-RW	Power consumption				
	JPEG	BD-RE, SDXC	C*4, SDHC, SD					
Playable disc format	BDAV	BD-R (SL/DL), E	BD-RE (SL/DL)*3	Temperature	Storage	41°F to 95°F (5°C to 35°C)		
	BDMV (HDMV)	BD-R (SL/DL), E	BD-RE (SL/DL)*3	Operating position	L v	Horizontal only		
	DVD-Video	DVD-R (SL/DL), DVD-RW, DVD+R (SL/DL), +RW		Dimensions (W x H x D)		17-1/10" x 2-6/8" x 13-13/16"		
	DVD-VR (CPRM enabled)	DVD-R (SL/DL), DVD-RW, DVD-RAM				(435 mm x 70 mm x 351 mm)		
	AVCHD		/D-RW, DVD-RAM, SDHC, SD	Weight		11.2 lbs (5.3 kg)		
	JPEG	BD-RE (SL/DL), SI		*1: From the GY-HIM series camcorder (video codec: MPEG2) *2: From the GY-HIM650/850/890 camcorder (video codec: MPEG2) *3: Not compatible with Ver. 1.0				
		1						

*4: USB card reader required.

NOTE: Disc playability may vary depending on the contents, media and quality of the recording.

Recommended JVC camcorders

As the SR-HD1700 and SR-HD1350 support .MOV and MXF files recorded on JVC ProHD camcorders, the following models are recommended:



GY-HM890/850

Compact shoulder HD/SD memory card camcorder with 20x Fujinon lens




GY-HM650/600

Hand-held 3CMOS camcorder



GY-HM150

External dimensions



DISCLAIMER: The recording of content on this device may require permission from the owner of the copyright or other such rights for that content. JVCKENWOOD has no authority to, does not grant permission, and explicitly disclaims any right, ability or intention to obtain such permission on the operator's behalf. It is the responsibility of the operator to ensure that the use of this device complies with any and all applicable copyright

E. & O.E. Design and specifications are subject to change without notice.

AF AN AL AF

XP, SP, LP, EP, FR

"Blu-ray Disc" and "Blu-ray Disc" logo are trademarks. "AVCHD" and the "AVCHD" logo are trademarks of Panasonic Corporation and Sony Corporation. HDMI, the HDMI logo and High-Definition Multimedia Interface are trademarks or registered trademarks of HDMI Licensing LLC. "Dolby" and the double-D symbol are trademarks of Dolby Laboratories. The i.LINK logo is a trademark of Sony Corporation. DTS is a registered trademark and the DTS logos, Symbol, DTS-HD and DTS-HD Master Audio Essential are trademarks of Digital Theater Systems, Inc. The SD and SDHC logos are trademarks of the SD Card Association. Java and all Java based trademarks and logos are trademarks or registered trademarks of Sun Microsystems, Inc. in the U.S. and other countries. All other brand or product names may be trademark and/or registered trademarks of their respective holders. Any rights not expressly granted herein are reserved.

Copyright © 2014 JVC KENWOOD Corporation. All Rights Reserved



Everio back-up disc


H 264 (MPEG-4 AVC)

MPEG-2 PS

DISTRIBUTED BY

www.ivc.com

Printed in Japan KCS-8430



Record BDMV. BDAV. DVD-VR and DVD-Video discs directly from a variety of sources, or from the internal high-capacity hard disk drive. and ensure compatibility with the widest range of players.



To allow playback on common Blu-ray/DVD players, the SR-HD1700/HD1350 supports industry standard recording formats, BDMV and DVD-Video. Just connect a camcorder, switcher, PC, VTR or other source to the SR-HD1700/HD1350 and use the direct recording mode to import the footage. and you will have a disc that is ready for playback the moment recording is finished. This convenient versatility will make it an essential deck in a variety of applications, including broadcasting and post production, as well as education, live events, and the public sector.



Ready to excel in a variety of applications









■ Studios & Post Production Use it to check aired content, rehearsals,

and material in production. Handy for burning disks to check edited clips.

■ Concerts & Events

Concerts, sporting events and weddings can be burned to disc in real time, or recorded to the onboard hard disc drive for simple duplication

■ Educational Facilities

Lectures and seminars can be archived or provided to students. Recording to the hard drive enables editing before burning discs for distribution.

Public Sector

Record proceedings at governmental and judicial facilities to keep records and distribute to members. A secondary source to augment stenographers.

■ Direct Recording on Disc

It is possible to record BDMV, BDAV, DVD-VR and DVD-Video discs directly from a variety of sources in addition to dubbing from the deck's internal high-capacity HDD.

USB terminal, iLink terminal









■ RS-232C or LAN external control (SR-HD1700 only)

*1 Files become separated when recording is stopped and resumed.
*2 Depending on the standard of the Blu-ray Disc being used, it may not be possible to record until completely full.

Continuous long-time recording capability

It is possible to record continuously up to 24 hours on Blu-ray or 8

hours on DVD, which can be helpful in applications such as facility


station. When continuous recording time is reached, the recorder

surveillance, monitoring, and checking on-air content at a broadcast

stops once, then resumes recording until the media becomes full.*1, *2

For usage in specialized PC controlled systems, the deck is equipped with an RS-232C terminal that enables external control via PC. Besides enabling control of recording and playback of various media, a vast array of control protocols provide Title/Chapter direct selection and other functions essential for content export. The ability to send remote control codes also helps to simplify operations. When sending RS-232C signals from a PC to the deck, it is possible to bundle commands in a packet and send it via LAN to the deck, where the packet commands are extracted and restored to RS-232C commands.

Video files edited on a PC using NLE can be uploaded to the SR-HD1700 for creation of a Blu-ray Disc.



■ Connect to non-HDCP supporting equipment

Copyright-free material can be output through HDMI with the option of applying HDCP encryption.

■ Dual BD formats supported

BDMV and BDAV modes are selectable for recording on Blu-ray. By contrast. BDAV mode discs enable new footage to be added later, as well as editing. Full HD images can be stored in their original MPEG2 format, providing an ideal file backup.

Convenient editing functions including Playlist and **Cut Edits**

It is possible to apply Playlist and Cut Edits to titles stored on the internal hard drive, so you can create edited videos that meet your specific needs. You can also create Auto Repeat discs that automatically loop the program for continuous



Playlist Edit on-screen display

■ Dubbing Function

Direct HD video recording onto a Blu-ray Disc is possible, as well as down-convert HD and SD recording to a DVD disc, without having to connect to a PC. Blu-ray Discs burned in BDMV mode can be played on other decks and allow inclusion of menus, making them ideal for distribution and demo disc applications.

■ User-friendly Features

- Create Repeat Playback discs
- No Operation (Mode Lock) and Disc Tray Lock functions
- Last Function Memory and Resume functions
- Status display

Supports import of MOV and MXF files

The deck supports import of MOV and MXF* files from JVC ProHD cameras (GY-HM890/HM850, GY-HM600, etc.) recorded in HQ mode (35Mbps) or SP mode (25Mbps/19Mbps). You can perform simple editing at the deck's HDD with no need for a computer, and output the result to a Blu-ray Disc.

*MXF file import only on the SR-HD1700.

■ LAN Transfer Capability (SR-HD1700 only)

playback.